RIO STOCK TRADING GBP

1 February 2025

MANAGER COMMENTS



RIO Stock Trading GBP gained 1.80% during January, a positive start to 2025. Looking back over the recent period this investment has an excellent track record, the returns for the three- and five-year periods are more than reasonable at 56.50% and 113.24% respectively, and the total gain since the accounts launch in June 2016 is 254.57%. In comparison the accounts benchmark, the FTSE 100, produced 16.20% over the three year and 19.05% over the five period and has reported gains of 40.09% since June 2016. Such outperformance underlines the benefit of investing in an actively managed investment account.

The Market - Historically RIO has looked towards the FTSE 100 index for high dividend yields, however, there may be good reason to think that, in 2025, certain dividend stocks listed on the FTSE 250 may be worth considering. On the FTSE 100 some 70% of earnings come from overseas and RIO will continue to focus predominantly on stocks listed on this index, however, our analysts have identified a few select stocks listed on the 250, which may have significant upside potential. It's worth noting that UK equities trade on meaningfully lower valuation multiples than they have done historically and trade at a substantial discount to several other markets, including the US.

INVESTMENT OBJECTIVE

RIO Stock Trading GBP is a high-risk trading platform through which RIO can invest in currency, UK equities, and the commodity market. The account may also invest in other high-risk traded securities, where the potential gains are deemed to be in line with the risk-reward ratio, at the discretion of the investment manager. The trading strategy favours a midterm investment of between 2-3 years due to the expected short-term volatility.

As an active investment specialist, market volatility can create a prime investment opportunity and RIO expects further volatility, especially against the current backdrop. Geopolitical tensions are at fever pitch as the effects of Russia's invasion of Ukraine make negotiations tense. The knock-on effects of this are reflected in the stock values of UK-listed companies.

RIO Stock Trading GBP will focus predominantly on trading those entities listed on the FTSE 100 index and has already identified several trading opportunities.

Please note that this investment is only suitable for those prepared to accept the additional risk, in exchange for the potential reward.

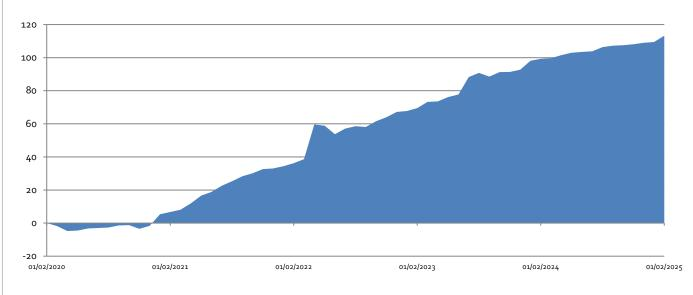
INFORMATION

NAV	354.57
Launch Date	June 2016
Investment Manager	William Gray
Currency	GBP
Minimum Investment	10,000
Establishment Charge	500
Administration Fee	0.25% pa
Performance Fee	5.00%
Dealing Frequency	Monthly

INVESTMENT MANAGER

RIO's Investment Manager has vast experience having designed , launched and managed several Government licensed mutual funds over the past two decades. He has actively traded stocks, bonds, currencies and commodities with some degree of accuracy. A proven track record combined with all the advantages of an experienced multi asset fund manager.

PERFORMANCE	YTD	1m	6m	1Yr	2Yr	3Yr	5Yr	S/L
	1.80	1.80	3.34	7.02	25.79	56.50	113.24	254.57



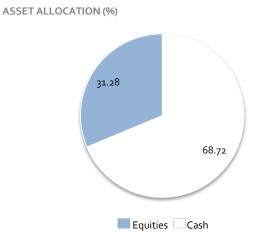
This document is not an offer of investment. Subscriptions for shares can only be made on the basis of the current literature and The RIO Club operates strictly on a referral only basis. Past performance is not a guide to future performance and there can be no assurance that the investment objective(s) will be met. The value of investments and the income from them can fall as well as rise and is not guaranteed. Investors may not get back the full amount invested. This investment is high risk and is very likely to experience volatility, it is designed for members who accept a high level of risk for a potential high gain over the mid to long term. Changes in the rates of exchange between currencies may cause the value of investments and conditions.

CUMMULATIVE PERFORMANCE (Five Years)

RIO STOCK TRADING GBP

1 February 2025



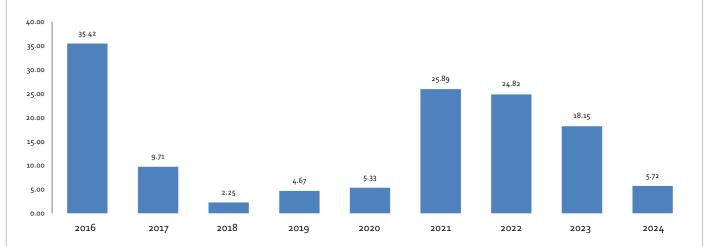




The risk/reward calculation is a division of net profit (the reward) by the price of your maximum risk. Any investor should determine their acceptable risk, but it is always best to be more conservative with risk than aggressive with reward.

MONTHLY PERFORMANCE FIGURES (%)	2018	2019	2020	2021	2022	2023	2024	2025
January	0.41	0.59	2.71	1.32	1.41	1.08	0.56	1.80
February	0.38	1.49	-1.83	1.23	1.71	2.18	0.19	
March	0.30	0.10	-3.01	3.61	15.16	0.19	0.97	
April	0.00	-1.85	0.31	4.11	-0.49	1.51	0.68	
Мау	0.48	-2.35	1.24	1.96	-3.23	0.87	0.26	
June	0.49	2.41	0.35	3.13	2.25	5.96	0.18	
July	0.50	2.52	0.26	2.26	0.90	1.30	1.23	
August	-0.47	-5.05	1.30	2.34	-0.31	-1.15	0.41	
September	0.22	2.86	0.21	1.48	2.18	1.41	0.16	
October	0.91	0.36	-2.23	1.90	1.52	0.07	0.25	
November	0.40	1.95	1.80	0.31	1.93	0.72	0.43	
December	-0.97	2.46	7.15	0.98	0.33	2.80	0.25	

PERFORMANCE FOR CALENDER YEARS (%)



This document is not an offer of investment. Subscriptions for shares can only be made on the basis of the current literature and The RIO Club operates strictly on a referral only basis. Past performance is not a guide to future performance and there can be no assurance that the investment objective(s) will be met. The value of investments and the income from them can fall as well as rise and is not guaranteed. Investors may not get back the full amount invested. This investment is high risk and is very likely to experience volatility, it is designed for members who accept a high level of risk for a potential high gain over the mid to long term. Changes in the rates of exchange between currencies may cause the value of investments to diminish or increase. Current tax levels and reliefs may change and depending on individual circumstances this may affect the investment return. For further information please refer to the terms and conditions.